



In a world obsessed with doing more, we invite you to

UNDO®

Now more than ever, we need to take care of ourselves and NOT DO anything from time to time.

It transforms how we feel and how we feel about our world.

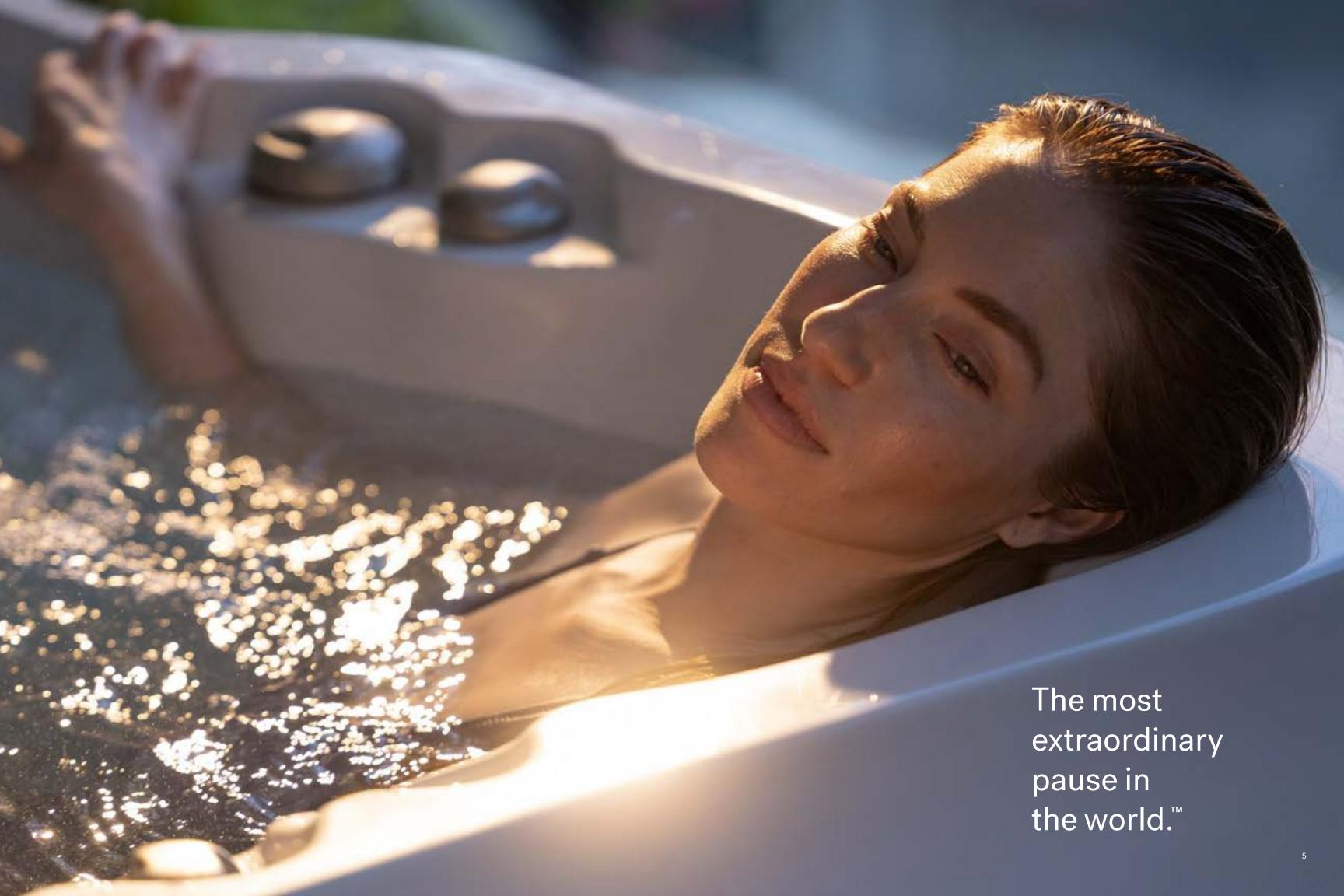
Not doing never felt so good.

Innovation born out of love

When Ken Jacuzzi, age 2, was diagnosed with rheumatoid arthritis, his father invented the world's first at-home pump to provide pain-relieving hydromassage. From that moment forward, Jacuzzi has introduced the power of hot, bubbly water into millions of homes around the world.



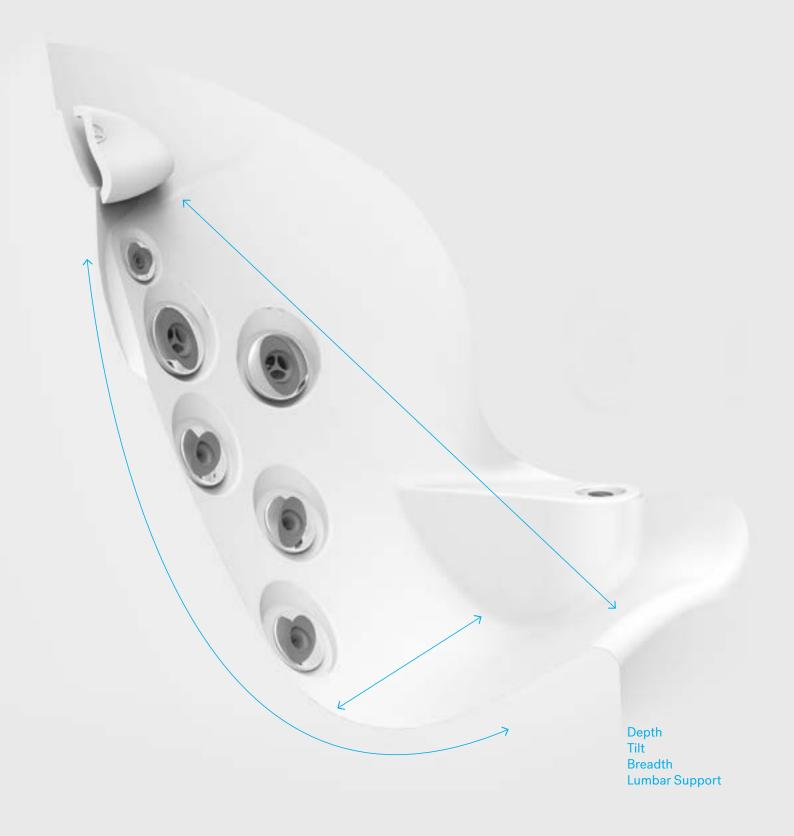







Designed to fit you

By studying human dimensions, we design hot tubs based on the average proportions of 90% of the population, ensuring your hot tub conforms to you. Our seats are sculpted with an ergonomic focus to cradle the contours of the body. Specialized Jacuzzi® PowerPro® Jets – recessed for your complete comfort – are thoughtfully positioned to effectively target key muscles.



Heavy duty, light touch

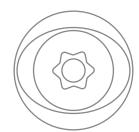
Aqualibrium[®] is the perfect balance of air and water. Jacuzzi[®] jets are developed with an emphasis on a 360-degree air induction to provide a unique high-volume, low-pressure massage. It has the power to bring deeper, more intense massage in a gentle way.



You do you

We realize everyone likes their massage a little different. A Jacuzzi® hot tub lets you pinpoint the intensity of every touchpoint. The strategically placed jets target specific muscle groups, while a customizable flow and feel at each jet puts complete control at your fingertips. Individual seat air control lets you dial the air and water power up or down, delivering the right massage pressure for your needs.

Different muscle groups demand different types of massage action. Versatile Jacuzzi® PowerPro® Jets deliver a range of massages, from robust and stimulating to gentle and rejuvenating, for targeted relief anywhere you need it.

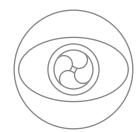


MX

The original performance therapy jet that started it all

Completely adjustable nozzle with a 60-degree range of focus

Produces bold high volume massage action



ͰX

Exclusive spiral design focuses on smaller muscle groups

Stimulates pressure points in the shoulders, back and feet

Spiral flow drives energetic impact

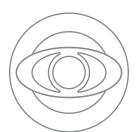


PX

Provides relief to pressure points on the hands

Gently pulses on palms and wrists

Can soothe discomfort in the hands and wrists

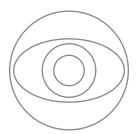


RX

A powerful steady pulse against large portions of the back $\,$

Focuses on middle and upper back muscle tension relief

Full coverage massage

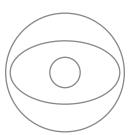


NX

Highly focused stream of water targeting the neck

Massages tension and strain in the sensitive neck area

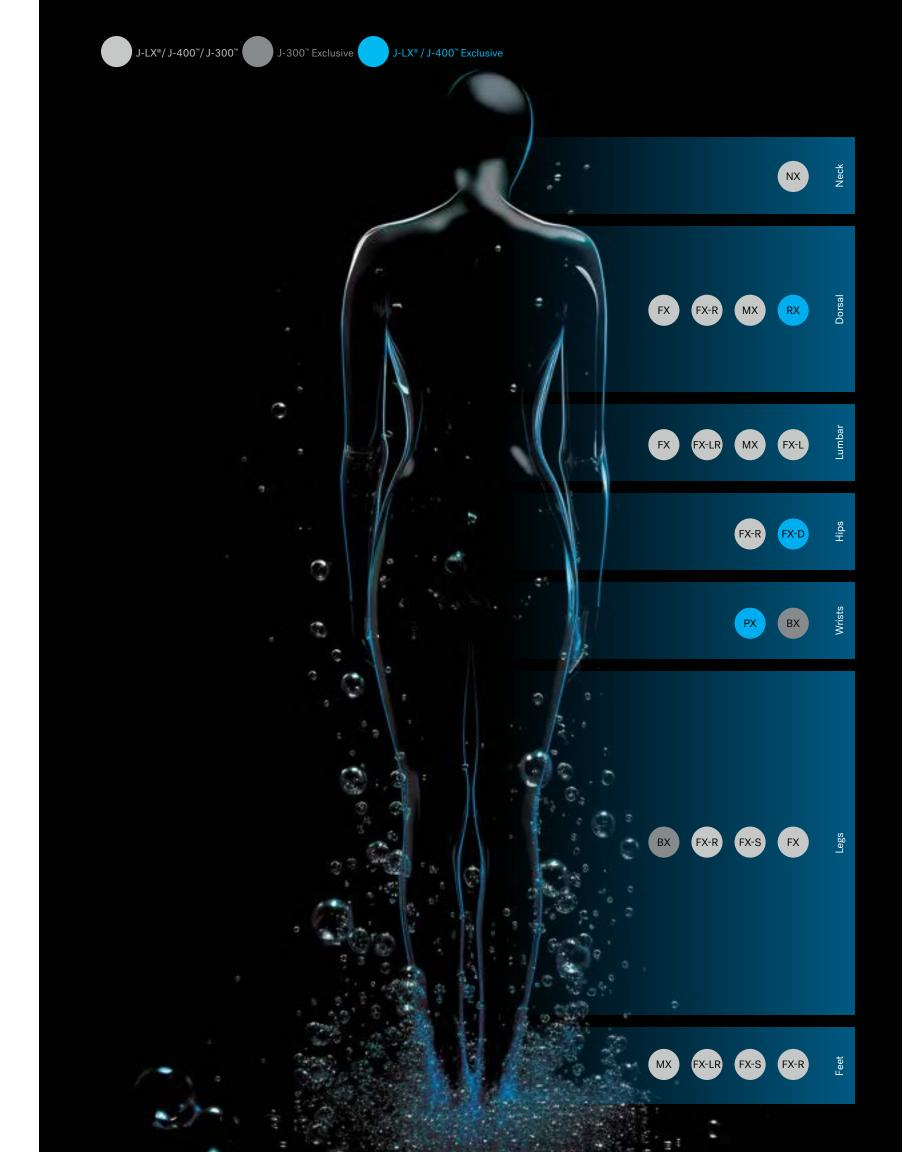
Personalize the massage direction by moving the nozzle $\,$



BX

Highest air to water ratio in our collection

Patented design developed to reinvigorate leg muscles



Please, be seated

Decades of expertise drive the Jacuzzi® hot tub design process to deliver personalized comfort. The collection of seats in every Jacuzzi® hot tub facilitates full-body hydromassage while balancing the flow to each seat for the best experience.

Seats are complemented by jets on the calves and in the foot dome to lift the weight of the day. Smooth surfaces and soft sculpting make it easy to move freely to enjoy all of the seats. Every Jacuzzi® hot tub is expertly engineered to nurture your well-being to the core.



MX Therapy Seat

The Original in Low-Back Relief

Ease into this deeply contoured seat to release tension in the lower back with a high-volume, low-pressure massage. Maximized air output delivers a soothing deep tissue massage. Paired with neck jets for a fully relaxing experience.



FX Therapy Seat

Full Coverage Neck, Shoulder and Back Relief
A collection of 10 to 12 FX Jets deliver a stimulating,
spiral-action deep tissue massage to relieve aches from
the neck and shoulders through the entire back. Pressure
is adjustable for a personalized massage. The J-300™
models feature the Hydrosoothe® neck-massaging pillow.



Foot Dome

Overall Tension Relief

A targeted reflexology massage increases energy, boosts circulation and stimulates nerve function throughout the body. This tension-relieving action induces a deep state of relaxation while keeping you in the perfect position.



RX Therapy Seat

Comforting Back and Shoulder Relief

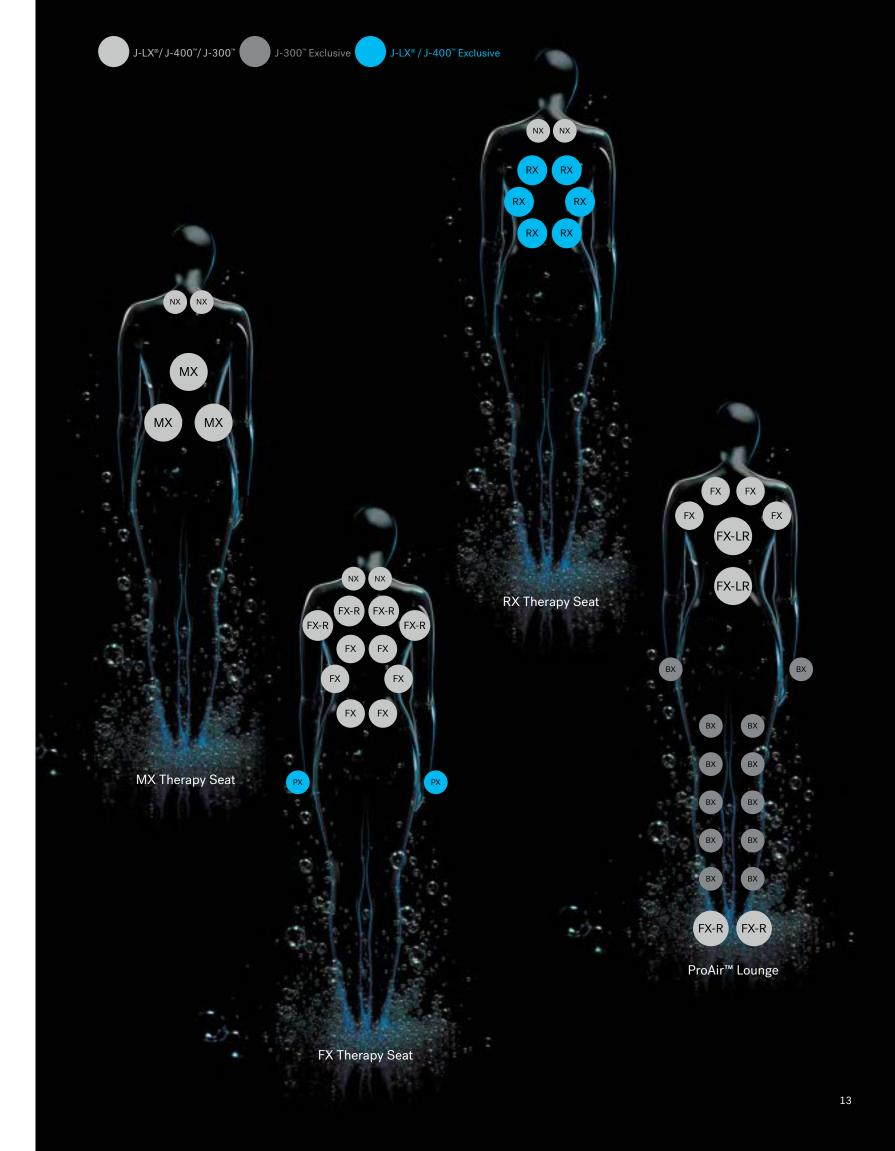
A ring of spinning RX Jets targets key back and shoulder muscles, drawing on the highest performance hydromassage from the Jacuzzi® Brand to soothe stiff muscles and release tension. Neck jets complement the massage for extra relief.



ProAir™ Lounge

Full-Body Relief

Designed to distribute body weight evenly for a comprehensive massage. The ProAir™ Lounge eases tension in the shoulders and back by combining FX and FX-R rotational jets along the center of the back. Exclusive BX Jets target the calves with an invigorating, bubbly massage and FX Jets penetrate the muscles of the feet with therapeutic relief.



A new frontier in wellness

Jacuzzi is the first and only brand to offer Infrared and Red Light therapy across a range of wellness products, from saunas, to swim spas, to hot tubs. Premiering in the J-LX® Collection, the FX-IR Seat combines patented Infrared and Red Light therapy with hydromassage for unmatched rejuvenation.

The therapeutic benefits of hydrotherapy

The rejuvenating power of Infrared

The regenerative qualities of Red Light

All working together deep beneath the skin's surface



Rejuvenation Meets Relaxation

The rejuvenating powers of Infrared and Red Light therapy work together deep beneath the skin's surface to relieve pain, improve range of motion, and reach a state of mindfulness.

Effortless

Only Jacuzzi offers the joys and benefits of hydrotherapy, Infrared and Red Light therapy, effortlessly ready when you are.

Peace of Mind

Founded in research, you can be confident using IR and Red Light therapy to enhance your relaxation.



Hydromassage

Jet pressure delivers varied massage through surface contact

Red Light

Specialized deep red light reaches surface tissue and cells

Near Infrared

Positioned to target deep tissue

within the lumbar region of the lower back







5-Stage** filtration process

Cleaner* water means fewer water changes and less effort for you.

Clean* water, less effort

We've combined ozone and UV-C technology to provide a hands-free approach to water care. CLEARRAY Active Oxygen® System works harder to clean* the water longer. Ozonated water is exposed to a UV-C bulb to energize the molecules, unlocking Active Oxygen to clean* more so you clean less.

Stages 1 and 2

The skimmer and unique mesh ProCatch® bag work together to clean the water surface and trap large debris for easy removal.

Stage 3

This exclusive system features a 60 sq ft ProClear® filter connected directly to a ProStream™ filtration pump that filters an incredible 35 gallons per minute, giving you clean water faster.

Stage 4

The ProClarity® polishing filter polishes the water down to a 3 micron level.

Stage 5

The second 60 sq ft ProClear® filter activates and cleans when you are using the hot tub. This doubles the filtration when you need it most.

UV-C technology is standard on all models

^{*}Clean is defined as the removal of microscopic (down to 3 micron level, varies by model) debris from the water.

The CLEARRAY® Active Oxygen® System utilizes various technologies to achieve cleanliness. One of them is ozone, which aids in the grouping of smaller debris to form larger clusters that can be more easily captured in the filtration process.

^{**}Stages of filtration may vary by collection.

The serenity is in the details

We design spas that perform for years with minimal care. Durable, reliable and designed with you in mind, from the materials chosen to the performance you expect.

ProFusion™ Shell

Highest quality acrylic, a bonded vapor barrier and a resin composite are layered together for ultimate durability, creating an inseparable bond that stands up to heat and cold.

Tool-Free Cabinetry

Fade-resistant, maintenance-free cabinetry withstands heat and cold and stays beautiful longer.

High-Performance Energy-Saving Insulation

All Jacuzzi® hot tubs exceed the California Energy Commission standards for spa energy consumption. Our insulation completely surrounds the shell and fills the cabinet. This lowers operating costs, ensures quieter operation and is reliable in the coldest climates.

Propolymer Base

A rugged protective barrier insulates the spa from the foundation. The durable ABS-formed foundation protects components from moisture and the elements while adding structural strength.



Peace of mind from anywhere

Our patented, industry-first SmartTub® system provides remote monitoring and control through phones, smart devices, and Siri® and Alexa® wearables anywhere in the world.* All with software updates and a cellular connection that's simpler and more reliable than Wi-Fi. Enjoyment made easy.

Energy Savings

Smart technology lets you optimize energy savings with industry-first Smart Heat Mode, which monitors, schedules, and adjusts energy usage. Automation reduces standby power by 25%.

Convenience

Track energy usage reports, pair with smart devices, and enjoy new features updated automatically.

Full Control

Adjust temperature, jets, and lights, and lock down your hot tub to prevent usage, whether home or away.

Peace of Mind

Q Working Properly

• Needs Attention

Smart sensors send automatic alerts to you and your dealer if your hot tub needs attention, such as for power outages, freezing, or overheating.



"I keep the temp low (96°)
when I'm out of town and just click the app on the way from the airport and... voila!
It's 101° when I get home."











Dimensions* Electrical 6-7 Inches 240VAC 60Hz 91x91x34 50A/60A

> Centimeters 230VAC 50Hz 231x231x86 1x32A

Avg Spa Vol. Dry Wt. 4,525 lbs. 440 US Gal. 855 lbs. (2,052 kg.) (1,666 L) (388 kg.)

914 lbs. (415 kg.)

5-6

Lounge

J-LXL®

Inches 240VAC 60Hz 50A/60A 91x91x34 Centimeters 230VAC 50Hz 231x231x86 1x32A

Avg Spa Vol. 4,625 lbs. 330 US Gal. (2,098 kg.) (1,249 L)



















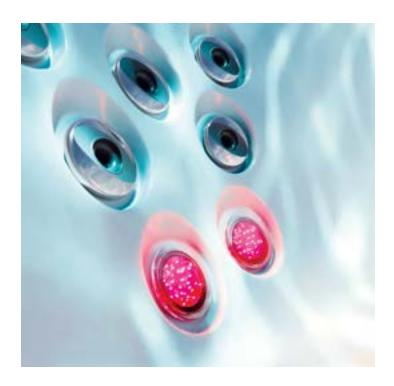




Electrical

IR + Red Light Therapy

The FX-IR Seat offers our most advanced hydrotherapy, combining full-back and neck hydromassage with near Infrared and deep Red Light therapy on the lumbar region of the lower back.



Full-featured Modern Design

The geometric form enhances your outdoor space with crisp lines and dramatic exterior lighting. Once inside, the gentle waterfall takes over your senses to round out a soothing transformational experience.



Acrylic Options





Standard Features

Jacuzzi® PowerPro® Jets Specialty Jacuzzi® PowerPro® RX Jets Patent-Pending IR and Red Light Therapy Jets Illuminated Infinity Edge Waterfall 5-Stage Filtration System CLEARRAY® Active Oxygen® System CLEARRAY® On-demand ProStream™ Filtration Pump Floating Propolymer Foundation Energy Efficient with Multi-Layer Insulation ProFinish® Cabinetry **Tool-Free Cabinetry** ProLast™ Cover in Black Quick Drain System Sleek, modern styling Premium LED Lighting Exterior Lights ProTouch™ Control

Optional Features

SmartTub® System Compatible ProLast™ Extreme Cover

ProFinish® Cabinetry







Modern Hardwood Smoked Ebony Brushed Gray









J-495™

Model J-485™

J-475™

6-7

925 lbs.

(419 kg.)

Dimensions* Electrical 8-9 240VAC 60Hz Inches 91x110x 50A/60A 37.5-43.5 230VAC 50Hz Centimeters 1x32A 231x279x 95-110.5 Dry Wt. Total Filled Wt. Avg Spa Vol. 1,091 lbs. 6,679 lbs. 500 US Gal. (495 kg.) (3,030 kg.) (1,893 L)

Electrical 6-7 240VAC 60Hz Inches 30A/50A/60A 91x91x 37.5-43.5 230VAC 50Hz Centimeters 20A 231x231x (2 breakers 95-110.5 required) Dry Wt. Total Filled Wt. Avg Spa Vol. 916 lbs. 5,336 lbs. 435 US Gal. (416 kg.) (2,421 kg.) (1,647 L)

Seats Dimensions* Electrical 240VAC 60Hz Inches 30A/50A/60A Lounge 91x91x 37.5-43.5 230VAC 50Hz Centimeters 20A 231x231x (2 breakers 95-110.5 required) Dry Wt. Total Filled Wt. Avg Spa Vol.

5,387 lbs.

(2,444 kg.)








































440 US Gal.

(1,666 L)







J-445™

6 Inches

84x84x 37.5-43.5

Centimeters 213.5x213.5x 95-110.5

Dry Wt. 855 lbs. (388 kg.) 4,525 lbs. (2,052 kg.) Electrical

240VAC 60Hz 30A/50A/60A

230VAC 50Hz 20A (2 breakers required)

Avg Spa Vol. 380 US Gal. (1,438 L)

J-435™

5-6 Lounge

Centimeters 95-110.5

822 lbs. (373 kg.) Dimensions*

Inches 84x84x 37.5-43.5

213.5x213.5x

4,492 lbs. (2,037 kg.) Electrical

240VAC 60Hz 30A/50A/60A

230VAC 50Hz 20A (2 breakers required)

Avg Spa Vol. 360 US Gal. (1,363 L)


























RX Jets

Feel a powerful, steady rotation that provides full coverage massage to relieve muscle tension primarily in your middle and upper back.



The elevated backlit waterfall cascades water down your neck and back while adding a breathtaking and soothing ambiance.





Acrylic Options




Porcelain











Midnight

ProFinish® Cabinetry







Brushed Gray

Standard Features

Jacuzzi® PowerPro® Jets

Specialty Jacuzzi® PowerPro® FX-D, RX and PX Jets Adjustable Headrests Illuminated Waterfall 5-Stage Filtration System CLEARRAY® Active Oxygen System CLEARRAY® On-demand ProStream™ Filtration Pump Floating Propolymer Foundation Energy Efficient with Dual Insulation ProFinish® Cabinetry **Tool-Free Cabinetry** ProLast™ Cover in Black Quick Drain System Distinct High Back Design Premium LED Lighting Illuminated Cup Holders Status Indicator Light Exterior Lights ProTouch™ Control

Optional Features

SmartTub® System Compatible ProLast™ Extreme Cover SmartSeal[™] Insulation BLUEWAVE® Stereo, Premium Speakers/Amplified Sub-Woofer

35











J-385™

Seats

5-6

Lounge

(376 kg.)

J-375™

Seats

6-7

Inches 91x91x37.5

> Centimeters 231x231x95

Dry Wt. 850 lbs. (386 kg.) Total Filled Wt. 5,771 lbs.

(2,618 kg.)

240VAC 60Hz 40A/50A/60A

Electrical

230VAC 50Hz 17A/13A

Avg Spa Vol. 460 US Gal.

(1,741 L)

Dry Wt. 830 lbs. Total Filled Wt. 5,667 lbs.

Inches

91x91x37.5

Centimeters

231x231x95

(2,571 kg.)

Avg Spa Vol. 445 US Gal. (1,685 L)

17A/13A

Electrical

240VAC 60Hz

40A/50A/60A

230VAC 50Hz

Model

J-365™

Dry Wt.

805 lbs.

(365 kg.)

Inches 84x91x37.5

Centimeters

213.5x231x95

Total Filled Wt. 4,975 lbs. (2,257 kg.) Electrical

240VAC 60Hz 40A/50A/60A

230VAC 50Hz 17A/13A

> Avg Spa Vol. 395 US Gal.

(1,495 L)

J-355™

Seats

5-6 Lounge

Dry Wt.

813 lbs.

(369 kg.)

Inches 84x91x37.5

> Centimeters 213.5x231x95

230VAC 50Hz 17A/13A

Total Filled Wt. 4,900 lbs. (1,855 kg.)

Avg Spa Vol. 360 US Gal. (1,363 L)

Electrical

240VAC 60Hz

40A/50A/60A





























































J-345™

Seats

5-6

J-335™

Seats Electrical 6-7 240VAC 60Hz Inches 84x84x36 40A/50A/60A

> Centimeters 230VAC 50Hz 213.5x213.5x92 17A/13A

Dry Wt. 777 lbs. (352 kg.)

Total Filled Wt. 4,488 lbs. (2,036 kg.)

Avg Spa Vol. 345 US Gal. (1,306 L)

Lounge

Dry Wt. 764 lbs. (347 kg.) Inches 84x84x36

Electrical 240VAC 60Hz

Centimeters 230VAC 50Hz 213.5x213.5x92

Total Filled Wt. 4,684 lbs. (2,125 kg.)

40A/50A/60A

17A/13A

Avg Spa Vol. 350 US Gal.

(1,325 L)

Model

J-325™

4-5

(1)

120V

Dry Wt.

619 lbs.

(281 kg.)

Inches 84x76x33.5

Centimeters 213.5x193x85

Total Filled Wt. 4,372 lbs. (1,983 kg.)

240VAC 60Hz 30/40A 230VAC 50Hz 13A/10A

120VAC 15A

Electrical

Avg Spa Vol. 335 US Gal.

(1,268 L)

Model

J-315™

2-3 Lounge

120V

> Dry Wt. 531 lbs. (241 kg.)

Inches 66x76x31.75

Centimeters 168x193x80.65

(1,300 kg.)

30/40A 230VAC 50Hz 13A/10A

Electrical

120VAC 15A

240VAC 60Hz

Total Filled Wt. Avg Spa Vol. 2,866 lbs.

210 US Gal. (795 L)





































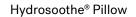






Jacuzzi® PowerPro® Jets

Minimize tension as you maximize propulsion. Up to eight Jacuzzi® PowerPro® Jet varieties deliver a superior hydromassage.



Lay back and enjoy a relaxing head and neck massage while the pillow releases an endless cascade of water over your neck and shoulders without splashing or spraying water.





Acrylic Options







Porcelain

Platinum

Silver Pearl



Monaco

ProFinish® Cabinetry







Modern Hardwood

Smoked Ebony

Brushed Gray

Standard Features

Jacuzzi® PowerPro® Jets Specialty Jacuzzi® PowerPro® BX and FX-L Jets HydroSoothe® Massage Pillow Illuminated Waterfall 4-Stage Filtration System CLEARRAY® Active Oxygen® System CLEARRAY® On-demand ProStream[™] Filtration Pump Floating Proplymer Foundation ProFinish® Cabinetry Tool-Free Cabinetry ProLast™ Cover in Black ProLite[™] LED Lighting Illuminated Cup Holders Illuminated Control Panel

Optional Features

SmartTub® System Compatible ProClarity® Polishing Filter ProLast™ Extreme Cover SmartSeal™ Insulation BLUEWAVE® Stereo, Premium Speakers/Amplified Sub-Woofer











Seats

J-285™

Model

Seats

J-275™

Electrical

Model

J-245™

Model

6-7 240VAC 60Hz Inches 89x89x36 40A/50A/60A Centimeters 230VAC 50Hz 226x226x91 20A/30A/40A Dry Wt. Total Filled Wt. Avg Spa Vol. 777 lbs. 4,905 lbs. 365 US Gal. (352 kg.) (2,225 kg.) (1,382 L)

Dimensions*

Electrical

6 240VAC 60Hz Inches 40A/50A/60A Lounge 89x89x36 Centimeters 230VAC 50Hz 226x226x91 20A/30A/40A Dry Wt. Total Filled Wt. Avg Spa Vol. 774 lbs. 4,861 lbs. 360 US Gal. (351 kg.) (2,205 kg.) (1,363 L)

Dimensions*

Seats 6-7 Dry Wt. 717 lbs. (325 kg.) Dimensions* Electrical 240VAC 60Hz Inches 84x84x36 40A/50A/60A Centimeters 230VAC 50Hz 213x213x91 20A/30A/40A Total Filled Wt.

4,345 lbs.

(1,971 kg.)

Avg Spa Vol. 320 US Gal. (1,211 L)

J-235™

Electrical Seats Dimensions* 240VAC 60Hz 6 Inches 84x84x36 40A/50A/60A Lounge Centimeters 230VAC 50Hz 213x213x91 20A/30A/40A Dry Wt. Total Filled Wt. Avg Spa Vol. 726 lbs. 4,229 lbs. 305 US Gal. (329 kg.) (1,918 kg.) (1,155 L)

Jets 42

Jets 38

Jets 36

Jets 34



J-225™

Dimensions* 4-5 Inches 80x80x33 Centimeters

(1) 120V

Jets

26

Dry Wt. 619 lbs. (281 kg.) 203x203x84

Avg Spa Vol. 3,805 lbs. 280 US Gal. (1,726 kg.) (1,060 L)

Electrical

15A

or

120VAC 60Hz

240VAC 60Hz

230VAC 50Hz

30A/40A

20A/30A

J-215™

2-3 Lounge

120V Dry Wt.

517 lbs. (235 kg.) Inches 69x80x32

Centimeters 175x193x84

Total Filled Wt. 2,936 lbs. (1,332 kg.)

Electrical 120VAC 60Hz 15A

240VAC 60Hz 30A/40A 230VAC 50Hz 20A/30A

Avg Spa Vol. 205 US Gal. (776 L)

21

Tool-Free Cabinetry

Distinctive styling. Durable construction. With integrated exterior LED lighting and tool-free access for ease of use.


Backlit Headrest

Add visual flair at the touch of a button when you activate the multi-colored LED backlit headrests.





Acrylic Options



Porcelain





Silver Pearl





Midnight

Platinum

Cabinetry





Smoke

Standard Features

Proprietary Jets with Stainless Steel Accent Comfortable Backlit Headrests 3-Stage Filtration System CLEARRAY® UV-C System Patented ProClassic[™] 50 sq ft Filter with ProCatch[™] Filter Bag Tool-Free Cabinetry Multi-Colored LED Lighting Exterior Lighting Built-In Drink Holders ProLast™ Cover in Black

Optional Features

SmartTub® System Compatible ProLast™ Extreme Cover

This is what you've been waiting for


We've worked hard to make choosing your new hot tub easy, by offering a line of spas for every backyard style and budget. No matter what collection you decide on, our focus on quality and design will ensure you enjoy your hot tub for years to come.

Standard

Optional

	J-LX® Collection	J-400 [™] Collection	J-300™ Collection	J-200™ Collection
IR + Red Light Therapy				
Jacuzzi [®] PowerPro [®] Jets				
Individual Seat Air Control				
Illuminated Waterfall				
Headrests				
5-Stage ProClarity® Filtration System				
ProClear® Filter				
CLEARRAY Active Oxygen® + CLEARRAY® On-demand				
ProStream™ Filtration Pump				
Propolymer Foundation				
SmartSeal™ Insulation				
Tool-Free Cabinetry				
Interior Lighting				
Exterior Lighting				
Drink Holders				
ProLast™ Cover				
Touch Screen Controls				
SmartTub® System				
BLUEWAVE® Stereo				
W O (V .)				
Warranty Coverage (Years) Shell Structure	10	10	10	5
Shell Surface Equipment, Controls & Plumbing	7 5	7 5	7 5	3
Cabinet	5	5	5	1





Immerse yourself in the experience that made us a household name.

Feel a weight lift at the mere thought of warm, bubbling water.

Let stress wash away as you step in.
Emerge rejuvenated to take on the day.
And let the long-lasting refreshing energy transform your body and mind.



From the beginning, Jacuzzi has been committed to building a better world through healing and transformation. To that end, we have established high-level commitments that support our vision of promoting lifelong well-being through sustainable innovation.

Jacuzzi® Annual Report











Jacuzzi.com 17872 Gillette Ave. #300 Irvine CA 92614

©2023 Jacuzzi Hot Tubs. All rights reserved. Jacuzzi® is a registered trademark of Jacuzzi Inc. used with permission. All other brands, product names, company names, trade names, trademarks and service marks used are the property of their respective owners. Jacuzzi Hot Tubs may make product modifications and enhancements. Specifications may change without notice. International products may be configured differently to meet local electrical requirements. Dimensions are approximate. Manufactured under one or more United States patent numbers. Other patents may apply.















